





NELSON LAMINATE PVT. LTD.

Haripar (Kerala) Road, 8-A, National Highway, At. Nava Sadulka, Ta. Morbi(Gujarat) INDIA.

Connect

+(91) 9879025903 / 8866681777

Email / Web

nelsonlaminate@gmail.com www.nelsonlaminate.com



Enno, elevated

If you are looking forward to introduce some enthral imaginative expression into your office decor, think no more, just pick your taste!

About us

With a vision of impressing clients with quality, creativity, and committed services, Nevino Laminates is eager to help you breathe new life into your surroundings by adding a touch.

Top laminates manufacturers, quality concerns, and unique options are always the consequence of a fantastic product on the market.

Nevino Laminates add vitality to your decor while also providing long-term assurance and quality assurance, assisting you in maintaining the long-term viability of your place décor, which reflects your image and has an amazing portfolio designed to meet a wide range of finest laminates for your decor.

Nevino Laminates has the largest selection of representations available, all of which are made in India and most importantly which helps you to add more value to your decor ideas.









ROYAL OAK



LUSTER WOOD



ITALIAN MARBLE



POLISHED WOOD



VERTICAL OAK



CRYSTAL STONE



HORIZONTAL VENZA



STRAIGHT LINE



SUPER MATT



HARD MATT WOOD



HIGH GLOSS




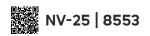


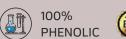


SUEDE FINISH

Spark Marble



































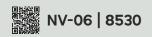




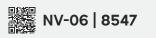








Royal Oak





Royal Oak




NV-06 | 8532

















































Luster Wood





NV-07 | 8538







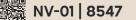





























© Crystal Stone






















Morizontal Venza














NV-02 | 8546 (HZ)

The texture offers a more vivid, durable and flexible look to your interiors. It brings the most authentic reproduction



AR Labulous The appearant for a public formal labeled and the first second and the first seco



The appearance of your design creates a favourable impression that elevates your location.







NV-02 | 8518 (HZ)














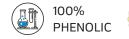



























































Increase the value of your home and make it more appealing by adding a touch of purely unique laminates.










In today's society, individuality is a more appealing feeling, so give your place that special touch.








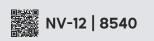














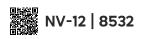








NV-12 | 8531



Straight Line




















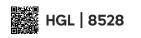












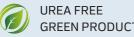




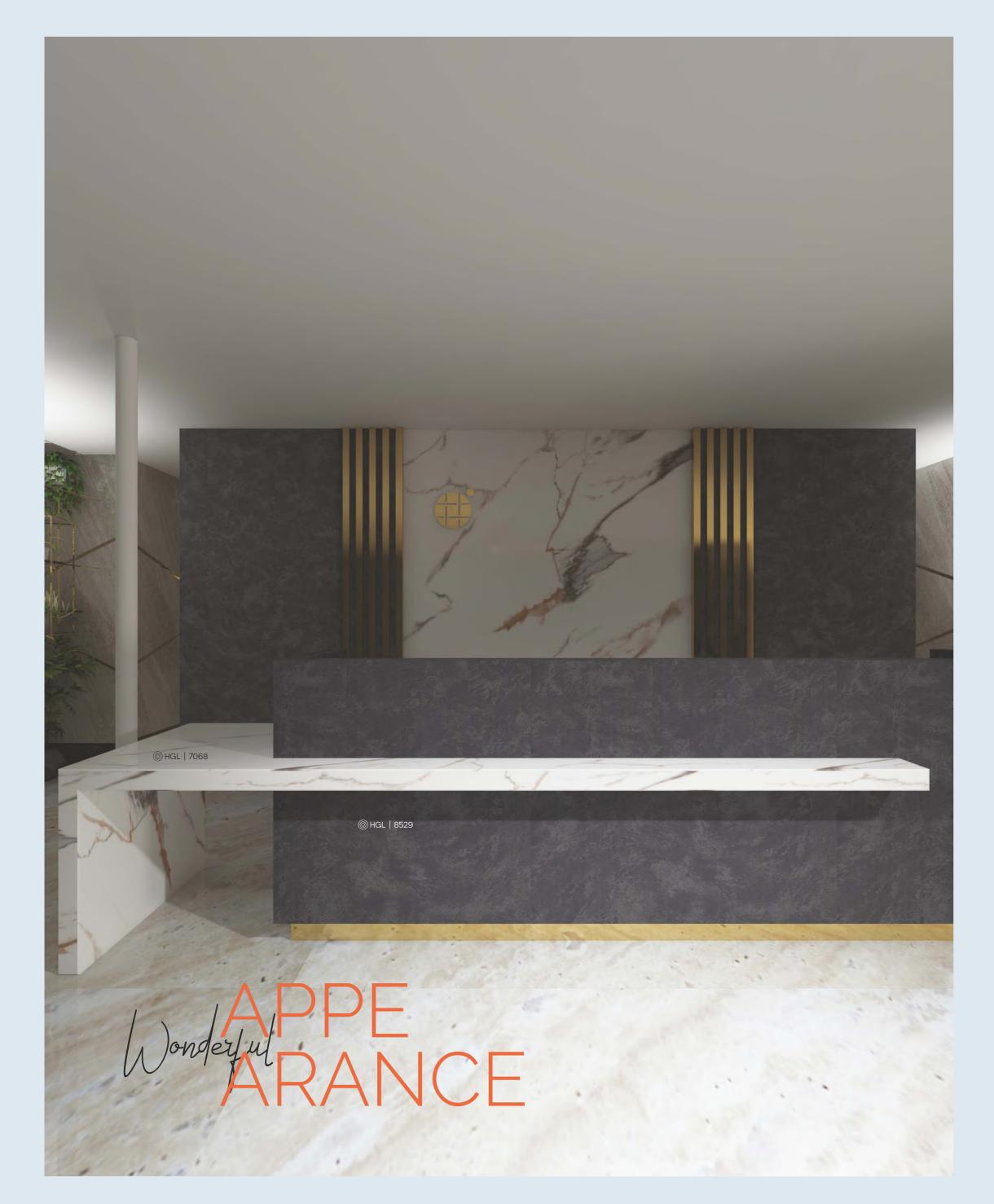










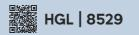












HGL | 8552















RPeriod

Recorative Laminate


























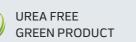

















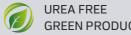






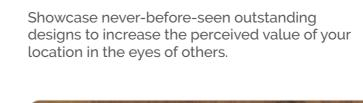
HGL | 8511















PECOTATIVE LAMINATE

MT | 8547



MT | 8545

a gentle look for your place with more valuable laminates which increase the standardness of your place.

















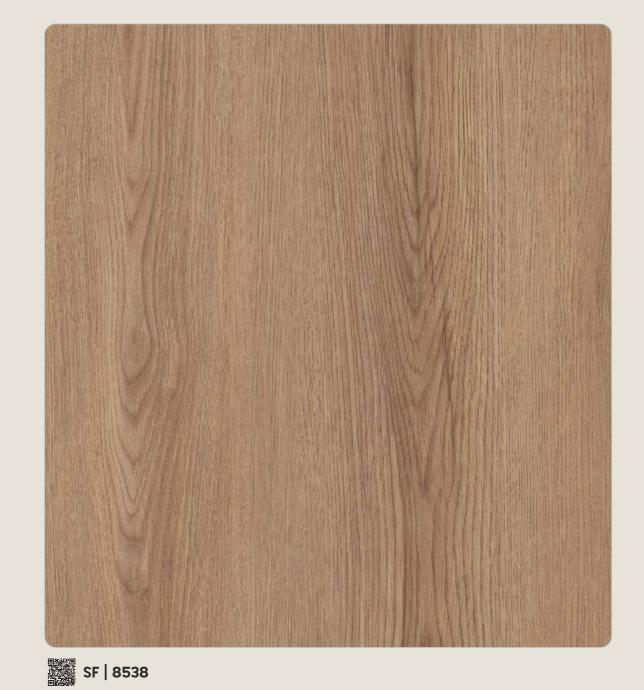




SF | 8511












SF | 8547

SF | 8531



















RECORD (R) Decorative Laminate





Suede Finish



The gorgeous laminates that add more value to your place decor and to your identity also













SF | 8536



SF | 8545



SF | 8535



SF | 8540





SF | 8550







HG | 705

HG | 733



@ HG | 717



SF | 702

SF | 701



Technical Specification

Sr. No.	Properties	Unit	Requirement as per IS 2046:1995* Type S, VGS	NEVINO confirms
1	Thickness	mm	1+/-0.1	\checkmark
2	Resistance to surface wear	Revolutions (Min.)	350 (Min.)	\checkmark
3	Resistance to immersion in boiling water			
	Mass increaseThickness increaseAppearance	% (Max.) % (Max.) Geade (Min.)	10.0 11.8 4	✓ ✓ ✓
4	Resistance to dry heat at 180° C	Geade (Min.)	4	\checkmark
5	Dimension stability at elevated temperature			
	LongitudinalTransverse	% (Max.) % (Max.)	0.55 1.025	√ √
6	Dimension stability at 20°CLongitudinalTransverse	% (Max.) % (Max.)	0.375 0.6	✓ ✓
7	Resistance to impact by small diameter ball	'N' (Min.)	20	✓
8	Resistance to Cracking	Grade (Min.)	4	✓
9	Resistance to Scratching	'N' (Min.)	2	\checkmark
10	Resistance to Staining	Reagent 1+2 (Min.) Reagent 3+4 (Min.)	5 4	✓ ✓
11	Resistance to colour changeIn xenon arc lightIn enclosed carbon arc light	Wool standard (Min.) Wool standard (Min.)	6 5	✓ ✓
12	Resistance to cigarette burns	Grade (Min.)	3	✓
13	Resistance to steam	Grade (Min.)	4	\checkmark
14	Appearance		Free From foreign particles	✓

	PRODUCT INFORMATION & WARRANTY
Technical Name	Decorative High Pressure Laminate
Size	1220 mm X 2440 mm (8' X 4')
Thickness	1 mm (Other thicknesses may available on request)
Quality Standard	Accomplish requirements of IS: 2046 (BIS)
Warranty	Nevino Laminate warrants that their products are free from any manufacturing defects and is suitable to utilize for normal and usual purpose only. It is recommended that the product should be inspected prior to installation. If found any visual defects, the product should not be used, cut or altered in any manner. Warranty will be limited to cost of the products only and no claims will be entertained after fixing, alteration or used of the product.
Note	Samples presented are indicative in all aspects i.e., colour, pattern, surface finish, thickness, etc. High gloss sheets are recommended for vertical application only. Other Combinations of colour, pattern and surface finish are available on special

PROTECTING THE SURFACE

Scratch and Impact Protection

Don't place lighted cigarettes directly on laminate surface. Knives or other sharp utensils may slice or scratch the surface. Don't chop, slice, pound or hammer on any laminate surface. Avoid ironing or placing a hot iron on laminate surface. Hot cookware should not be placed directly on laminate surface. Heavy blows of hammer or metal may crack the laminate surface.

Ordinary Cleaning

In most cases, only need to use a clean, damp, non-abrasive cotton cloth and a mild liquid detergent or household cleaner and rinse with clean water. Don't flood the laminate since water can be absorbed and results substrate to swell Dry the surface with a soft, clean and non-abrasive cotton cloth.

Chemical Damage

Never use cleaners containing acid, alkali or sodium hypochlorite. These cleaners will mar, etch, corrode and permanently discolour the laminate surface. Also make sure that bottles, rags and other materials contaminated with these cleaners never come in contact with the laminate surface.

DIRECTION OF USE

Before using laminate please ensure that the surface of plywood and laminate are clean, dry and free of other contaminations.

Please well stir adhesive before use and don't add water in it. Also ensure that applied adhesive is sufficient or not?

Once laminate pasted on plywood surface don't forget to apply adequate pressure for perfect bonding. To remove air bubble from assembly use roller press from centre of assembly towards edge of assembly.

A gap of minimum 2 mm should be maintained between two laminates while pasting side by side.



Exclusive Collection





Urea Free



NO CLAIM WILL BE ENTERTAINED FOR AIR BUBBLES



NO CLAIM WILL BE ENTERTAINED FOR CRACKING ARISING OUR OF GROOVE CURRYING OR L.SHAPE

Texture Index



Sr. No.	Finish	Design No.	Page No.
	POLI	SHED WOOD	
01	NV-01	8511	17
02	NV-01	8515	16
03	NV-01	8518	17
04	NV-01	8532	18
05	NV-01	8534	15
06	NV-01	8547	16

HORIZONTAL VENZA					
07	NV-02	8518 (HZ)	22		
08	NV-02	8539 (HZ)	22		
09	NV-02	8545 (HZ)	21		
10	NV-02	8546 (HZ)	21		

	ROYAL OAK				
11	NV-06	8530	05		
12	NV-06	8531	08		
13	NV-06	8532	07		
14	NV-06	8536	04		
15	NV-06	8547	06		

LUSTER WOOD					
16	NV-07	8515	11		
17	NV-07	8535	12		
18	NV-07	8538	11		
19	NV-07	8540	10		

ITALIAN MARBLE					
20	NV-08	8525	30		
21	NV-08	8526	29		
22	NV-08	8529	14		

CRYSTAL STONE					
23	NV-09	8527	19		
24	NV-09	8528	20		

STRAIGHT LINE			
25	NV-10	8541	23
26	NV-10	8542	23
27	NV-10	8543	24
28	NV-10	8549	35
29	NV-10	8550	35

HARD MATT WOOD			
30	NV-11	8530	28
31	NV-11	8536	27

Sr. No.	Finish	Design No.	Page No.
	НО	NEY DUSK	
32	NV-12	8531	34
33	NV-12	8532	34
34	NV-12	8537	31
35	NV-12	8538	31
36	NV-12	8540	32

38	NV-25	8553	01
	HI	GH GLOSS	
39	HGL	7068	42
40	HGL	8511	50
41	HGL	8515	49
42	HGL	8518	44
43	HGL	8525	39
44	HGL	8526	39
45	HGL	8527	37

44	HGL	8526	3
45	HGL	8527	3
46	HGL	8528	3
47	HGL	8529	L
48	HGL	8534	L
49	HGL	8539	L
50	HGL	8545	L
51	HGL	8551	L
52	HGL	8552	L
E2	ПСІ	0550	/

NV-25

SUPER MATT			
54	SMT	701	26
55	SMT	702	26
56	SMT	704	26
57	SMT	705	26
58	SMT	733	26
59	SMT	742	26

SATIN MATT			
60	MT	8515	51
61	MT	8538	52
62	MT	8545	52
63	MT	8547	52
64	MT	8551	51
	61 62 63	60 MT 61 MT 62 MT 63 MT	60 MT 8515 61 MT 8538 62 MT 8545 63 MT 8547

Sr. No.	Finish	Design No.	Page No.
	SUE	EDE FINISH	
65	SF	8511	53
66	SF	8515	56
67	SF	8518	56
68	SF	8531	54
69	SF	8532	54
70	SF	8533	53
71	SF	8534	53
72	SF	8535	57
73	SF	8536	57
74	SF	8537	54
75	SF	8538	54
76	SF	8539	55
77	SF	8540	57
78	SF	8545	57
79	SF	8546	55
80	SF	8547	53
81	SF	8549	58
82	SF	8550	58

PLAIN COLOR HIGH GLOSS				
83	HG	701	59	
84	HG	702	59	
85	HG	704	59	
86	HG	705	59	
87	HG	716	59	
88	HG	719	59	
89	HG	717	59	
90	HG	727	59	
91	HG	733	59	
92	HG	740	59	
93	HG	741	59	
94	HG	742	59	

PLAIN COLOR HIGH GLOSS			
95	SF	701	60
96	SF	702	60
97	SF	704	60
98	SF	705	60
99	SF	716	60
100	SF	717	60
101	SF	719	60
102	SF	727	60
103	SF	733	60
104	SF	740	60
105	SF	741	60
106	SF	742	60

