



#### OUR RANGE OF PRODUCTS



















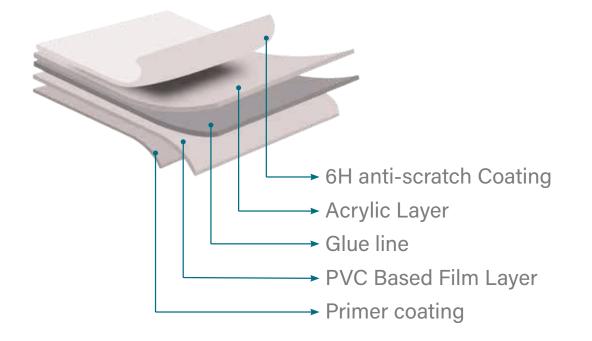


#### **ABOUT MASKARA**

The shaping and carving of every acrylic laminate sheet under our name Maskara is always done with primitive techniques following that of wood. Maskara is a collection of special laminates for our business and residential clients. This collection makes recommendations based on your specific needs. To give an embossed effect on walls or panels and to show your choice stand out, Maskara is the best option one can have.

This collection of 100% acrylic laminates is an exemplar of flamboyance.

## WHATS INSIDE MASKARA?





## **ABOUT US**

Rang Décor was commenced before decades and has been providing world class decorative PVC and laminate sheets. Our team of experts is dedicated to the quality and timely production with zero depletion and zero failure. Every year we personally look into the productions to bring out creativity and fresh designs with all new patterns. Our products not only highlight the ornamentation but also add a tincture of freshness in everything around! RANG is a world where your space is our Priority!



#### Enjoy the exqusite tastefulness of Maskara collection to enliven the presence of bright visionary ideas into your space!

The acrylic laminates line produced under the name collection of Maskara comes with high-quality finesse and colour variances but there are a few warnings that the customer needs to be notified about before buying the beautiful line of Makara products.

- Check the laminate products at the time of delivery. Keen eye for assurance of whether the goods weren't damaged in the transportation • Use only soft pinch roller or normal pressing on MASKARA acrylic process.
- Before installation of the laminate line check for the subtrate quality to be superior and of calibrated thickness.
- Make sure to clean the surface of the subtrate utilised for any kind of
- Always use a high-quality level of adhesive like CHIPKAO produced for all RANG Decor products.
- Assure even spreading of adhesive with uniformity of a brush, roller or adhesive spreader on the acrylic line of laminates.
- Board) for the best results possible.
- Do not use any uneven surface of subtrate because it could damage the or affect the Maskara acrylic laminate in its appearance and finishing and could increase the chances of appearance of air bubbles

- laminates on the subtrate. Pressing should only be done from the middle of the panel and move towards the side line and corners of the panel so that air between the MASKARA acrylic laminate and subtrate will be removed.
- dust or grease with the aforementioned cloth quality of micro fibre

   Make sure, to give sufficient amount of pressing to the acrylic laminates for almost 12hrs to q5hrs to achieve full bonding strength.
  - Do not use synthetic rubber adhesive.
- Stir the adhesive before using it. And do not mix water in the adhesive. Please avoid direct sunlight at all point for the acrylic laminates, colour and the finesse to be protected.
- Use the non-printed side of the subtrate (Plywood, MDF, Particle
   Acrylic laminates is not to be utilised for placement of hot cookware directly. Prolonged exposure to high room temperatures may cause appearance of patches on the surface and damage the acrylic laminates from within.

## **APPLICATIONS**





Bathroom



Healthcare



Furniture



Commercial



Kitchen

PLEASE REMOVE PROTECTIVE FILM WITHIN 6/7 DAYS OF INSTALLATION



The flawless design structure of our acrylic sheets are engineered to be extremely light weight and easy to apply.



advanced processing procures the right amount of manufactured thickness which provides forever THICKNESS strength to the laminate sheets.



Our acrylic sheets developed with technologically advanced processing are Anti-Scratch and stain resistant.



The advanced sciences enables our acrylic sheets to fight against termites and borers for several



Our 6h acrylic sheets are manufactured to repel water and stains for a long time.



The exemplary adhesion properties enables our collection of acrylic sheets to be presented in vertical

Available Size: 2440mm X 1220mm (8ft X 4ft) Thickness: 1.5 mm (+/- 10%)

# **FAQS**

#### CAUSES OF YELLOW PATCHES AND COLOUR FADING AFTER INSTALLATION:



If hot cookware or utensils are directly placed on the laminate



Use of inferior or sub-standard dipped plywood or dipped lipping patti, which may chemically react with the adhesive



The use of synthetic rubber adhesives such as SR / Jat Pat, Bostic, Heatx, etc.



Prolonged exposure to high temperature (above 30°C-35°C)



Exposure to direct sunlight can gravely affect a laminate's appearance

#### **REASONS FOR AIR BUBBLE FORMATIONS ON LAMINATES:**



Insufficient or lack of pressing during the bonding period of laminate

Use of water base synthetic resin

(Polyethylene Vinyl Acetate Co-polymer)

adhesive any other than PEVA



Debonding in certain areas because of uneven substrate surface



Laminates are bonded in extremely humid conditions




When substrate loses moisture after installation



Use of extremely large acrylic/PVC laminate sheets for maximum utilization

Disclaimer: There can be colour variation in the material from different batches. It is advised to use same batch material to avoid colour variations. Actual colours of the Acrylic laminate sheets/Acrylic Edge banding may vary from this brochure.

# FOR AN ASSURED GENUINE PRODUCT



#### LOOKOUT FOR THIS LOGO ON SHEET

\*Edge Banding Available Size: 1 mm \* 22mm/25mm\* \*Sizes are subject to availability\*



## MERGED WITH EDGES

The small details in interior design may not have an impact by themselves but when they are all together in a space. One would swear on having the best addition to any sleek residential or commercial space if the edges are smooth as this. Edge banded edges, too strong and durable curves giving the finest of finishing is all about Maskara sheets! With the newest collection, we are making edge banding more accessible than ever before!
































CIASS
CIASS

EB 6105

1 2
























RM 4006 PEANUT



EB 4001 EB 4006

3 4
























RM 6002 ICEBERG



RM 6003 JARVIS



EB 6002






























































RM 4012 MACAROON



RM 4011 MOMRO



RM 4010 JUNIPER


















































RM 4002 COTTON

EB 4002

RM 6203 BLONDE





























RM 6008 NUTELLA

EB 6001

RM 6001 SALT

EB 6007

RM 6007 SHADOW

























GERMANTECHNOLOGY



RM 6106 CINNAMON





EB 6106

EB 6201

EB 6103

6H ACRYLIC LAMINATE


























RM 4027 SUNLIGHT

RM 4029 RHINO



RM 4009 MIDNIGHT



EB 4027

6H ACRYLIC LAMINATE











































GERMAN TECHNOLOGY



# TECHNICAL SPECIFICATION

Parameters	Maskara acrylic Laminate	High Gloss Laminate Mica	PU coating/ Duco Paint	Back Painted Glass
Gloss Level	>90	>70	>85	>85
Scratch Proof	Anti scratch	NO	NO	NO
Color Consistency	Excellent	Not Good	Not Good	Not Good
Orange peel	NO	YES	YES	NO
UV Resistance	Excellent	Bad	Bad	Bad
Water Resistance	Excellent	Bad	Bad	Excellent
DRY Heat Resistance	Excellent	Good	Bad	Bad
Volatile Organic Compounds (VOCs)	NO	YES	YES	YES

6H ACRYLIC LAMINATE